DISPLAYS2GO



FABRIC BUST DISPLAY


User Manual

SKUs: SMFB Series

PARTS LIST



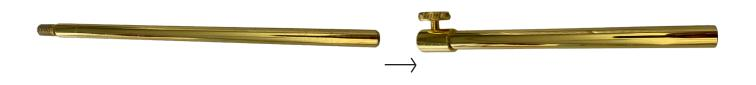
Scan QR code to visit product page




TOOLS REQUIRED: Phillips Head Screwdriver

NOTE: Parts may vary depending on model purchased.

If you have any questions regarding our products, please visit us at www.displays2go.com or contact Displays2go customer service at 844-221-3388.



1. Screw together both pieces of the support pole, as shown. The knob can be used to tighten the pole at the desired height.





Enjoy your new fabric bust!

CONTACT INFORMATION: www.displays2go.com PHONE: 844-221-3388